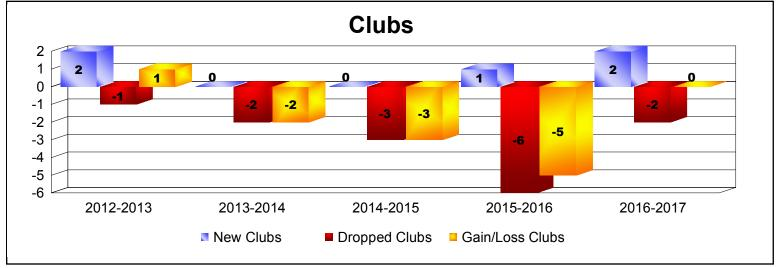
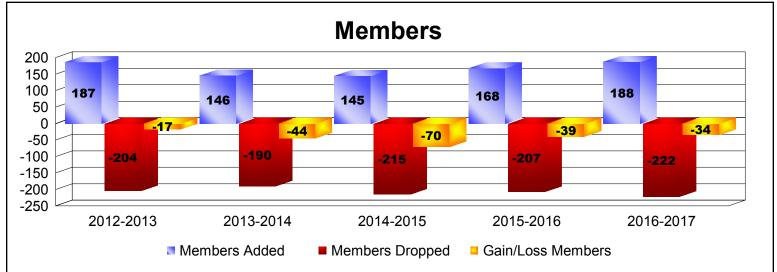
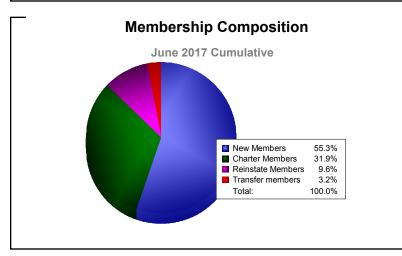
District 30 S

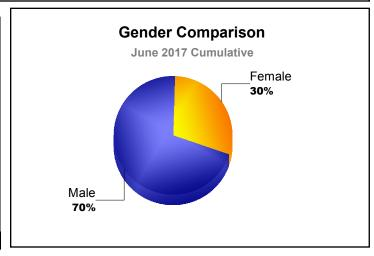
As of June 2017 Cumulative

Year	New Clubs	Dropped Clubs	Gain/ Loss Clubs	New Members	Charter Members	Reinstate Members	Transfer Members	Total Member Added	Total Members Dropped	Gain/ Loss Members
2012-2013	2	-1	1	122	56	7	2	187	-204	-17
2013-2014	0	-2	-2	113	15	12	6	146	-190	-44
2014-2015	0	-3	-3	136	1	6	2	145	-215	-70
2015-2016	1	-6	-5	117	32	15	4	168	-207	-39
2016-2017	2	-2	0	104	60	18	6	188	-222	-34
Average	1	-3	-2	118	33	12	4	167	-208	-41









MBR0065 Page 1 of 1 7/21/2017 12:51:08PM